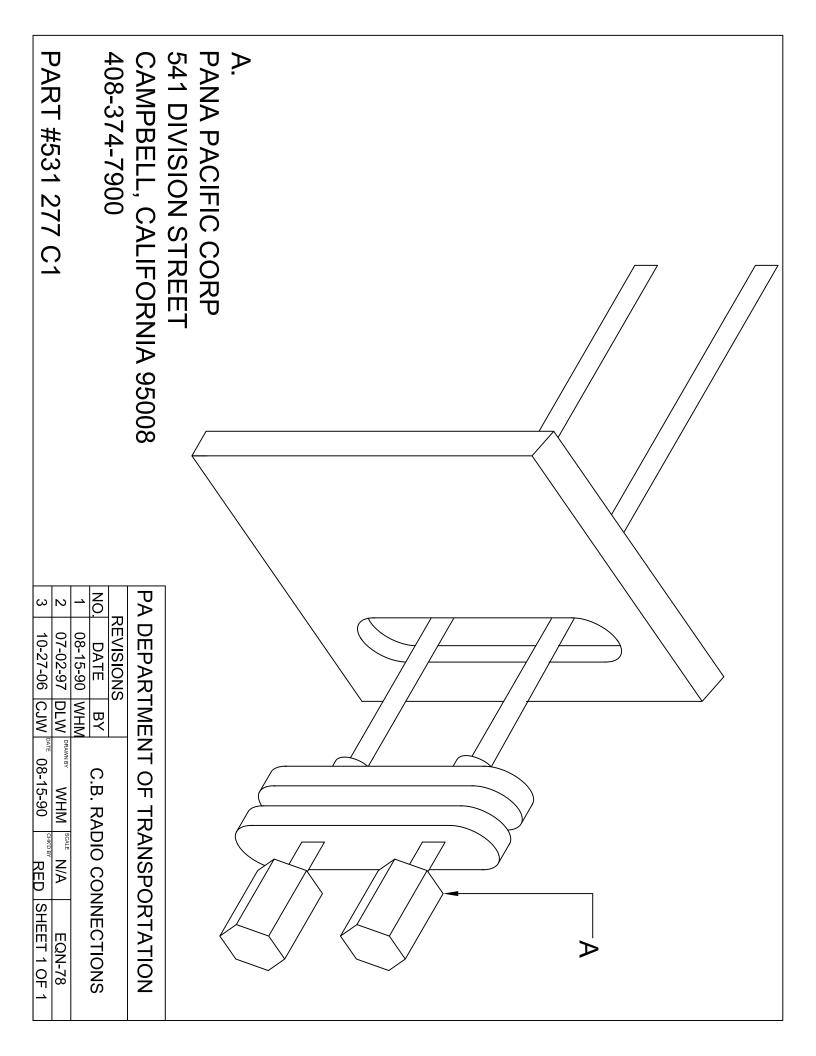
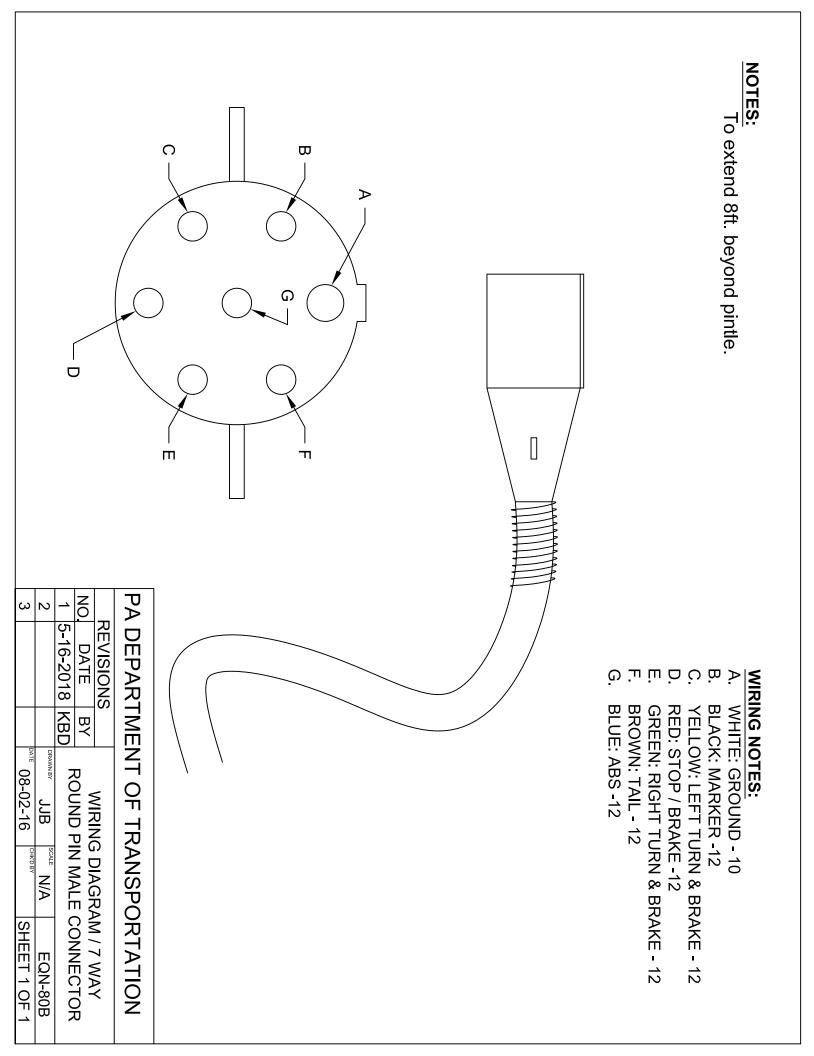
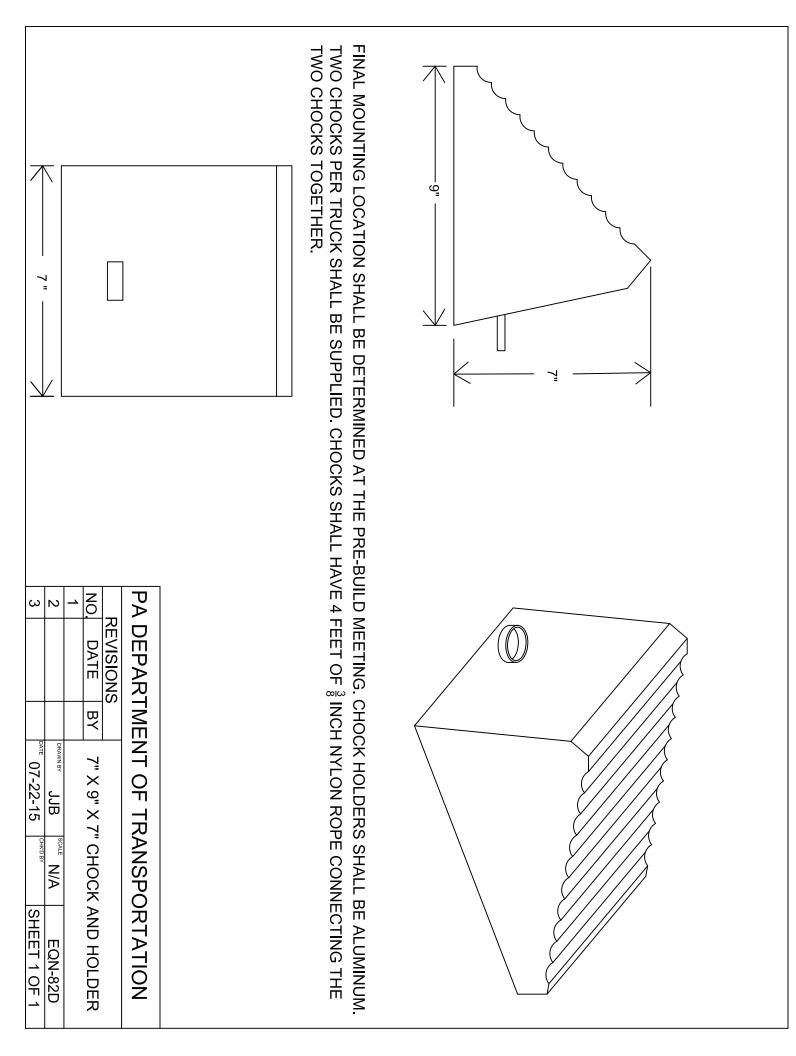
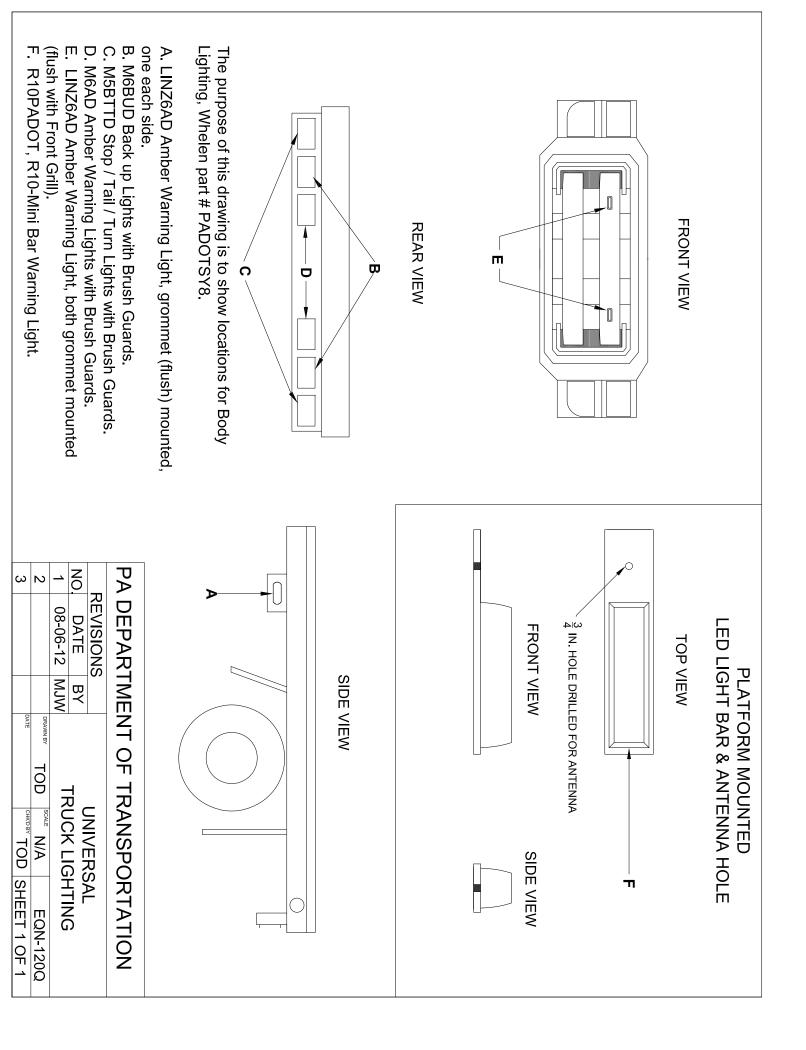
PA DEPARTME NO DATE BY 1 05-31-07 KNH 2 07-20-09 TOD 3 07-13-17 HMR	
EPARTMENT OF TRANSPORTATION VISIONS TRIANGLE STORAGE BOX AND DATE BY 5-31-07 KNH 7-20-09 TOD MMR VHM VISIONS BRACKET 5-31-07 KNH BRACKET 5-31-07 KH BRACKET 5-31-07 KH BRACKET 5-31-07 KE 5-31-07 KE	JAMES KING & CO. TRIANGLE PART #1005 OR APPROVED EQUAL



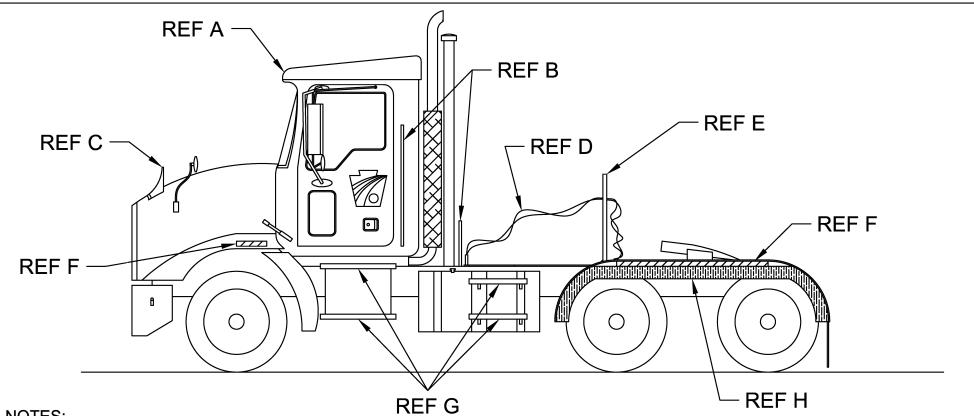


NOTE: NO SUBSITUTE	 1. 7 WAY SPLIT PIN RECEPTACLE MEETING S.A.E. J5553 & J555A. 2. EXACT LOCATION SHALL BE DETERMINED UPON AWARD OF BID PRIOR TO PILOT MODEL. 3. WIRING SHALL BE IN CONFORMANCE WITH ATA COLOR CODING SYSTEM. 4. SEALED AND WEATHER-RESISTANT 5. REPLACEABLE CIRCUIT BREAKERS (15 AMP / OR 20 AMP). 6. REFERENCED ACCEPTABLE MODELS A. POLLACK 11-737 11-800 11-801 11-802 (ALL ITEMS ARE REQUIRED TO MAKE UP THE COMPLETE ASSEMBLY) B. TRUCK-LITE PART NO. 50806-COMPLETE. 	I737 I80 I-80 I
REVISIONS NO. DATE 1 03-30-00 2 02-27-07 3	PADE	
GAH CJW DLW SCALE N/A 04TE 11-21-97 OHEOBY RED	PA DEPARTMENT OF TRANSPORTATION	B. TRUCKLITE
EQN-81A SHEET 1 OF 1	TATION	





01-02-09 MHH MT 11-07-97 CHICOBY DMA SHE
THE MOST CURRENT REGULATIONS SHALL REVISIONS CONSPICUITY TAPE BE ADHERED TO. 1 05-16-02 DWG STRIPING REQIREMENTS
SERIES 980. PA DEPARTMENT OF TRANSPORTATION
MATERIAL SHALL BE RED/SILVER CONTINUOUS BACKING REFLEXITE CONSPICUITY II SYSTEM OR 3M SCOTCHLITE CONSPICUITY SHEETING
THE COLORS SHALL BE PLACED IN ALTERNATING SEQUENCE WITH MORE THAN
THE CONFIGURATION SHALL IDENTIFY THE VEHICLE AS TO ITS ESTIMATED SIZE AND THE
Corners are to be marked by two 90 degree angle brackets of white stripes 12in. By two inches wide, indicating the width and height of the trailer.
REFLECTIVE MATERIAL SHALL BE APPLIED TO THE HORIZONTAL BAR OF THE REAR UNDERRIDE DEVICE IN ADDITION TO THE FLOOR LEVEL HORIZONTAL STRIPE. THE UPPER
NUMBER 108. THE CENTER OF THE MATERIAL MUST NOT BE LESS THAN 15in. ABOVE THE ROAD SURFACE, AND THE UPPER EDGE NOT MORE THAN 60in. ABOVE IT.
THE MOUNTING HEIGHT OF THE HORIZONTAL STRIPES ARE RESTRICTED TO THE SAME HEIGHT AS OTHER RETROFLECTIVE DEVICES CURRENTLY REQUIRED BY STANDARD
THIS VEHICLE SHALL COMPLY WITH THE RULES OF THE NATIONAL HIGHWAY TRAFFIC SAFETY ADMINISTRATION (NHTSA) IN THAT:



NOTES:

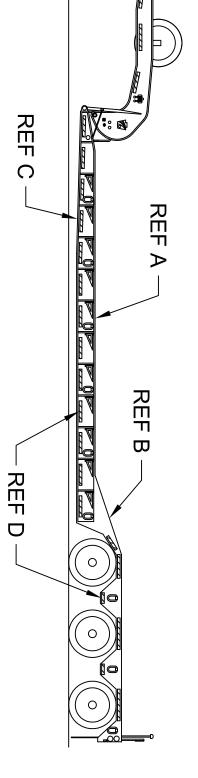
- A. EXTERIOR WINDSHIELD SUN SHADE (VISOR).
- B. HAND RAILS FOR THREE POINTS OF CONTACT. SHALL BE FURNISHED TO PROVIDE OPTIMUM SAFETY. NON-SKID PAINT OR RUBBER MAY BE UTILIZED.
- C. AIR DEFLECTOR. CLEAR OR SMOKED, HOOD MOUNTED AND SHALL NOT INTERFERE WITH HOOD HAND HOLD.
- D. LINES. SHALL BE A MINIMUM OF #12 HOSE AND SHALL BE A MINIMUM OF 12 FEET IN LENGTH OR SUFFICIENT LENGTH TO ALLOW COMPLETE ROTATION OF TRAILER.
- E. TWO (2) SPRING POST SHALL BE APPROXIMATELY 36 INCHES TALL. SHALL BE MOUNTED TO BACK OF DECK PLATE FOR USE OF HANGING HOSES AND CABLES.
- F. CONSPICUITY TAPE. SHALL BE PLACED ON FRONT AND REAR FENDERS ON BOTH DRIVER AND PASSENGER SIDE.

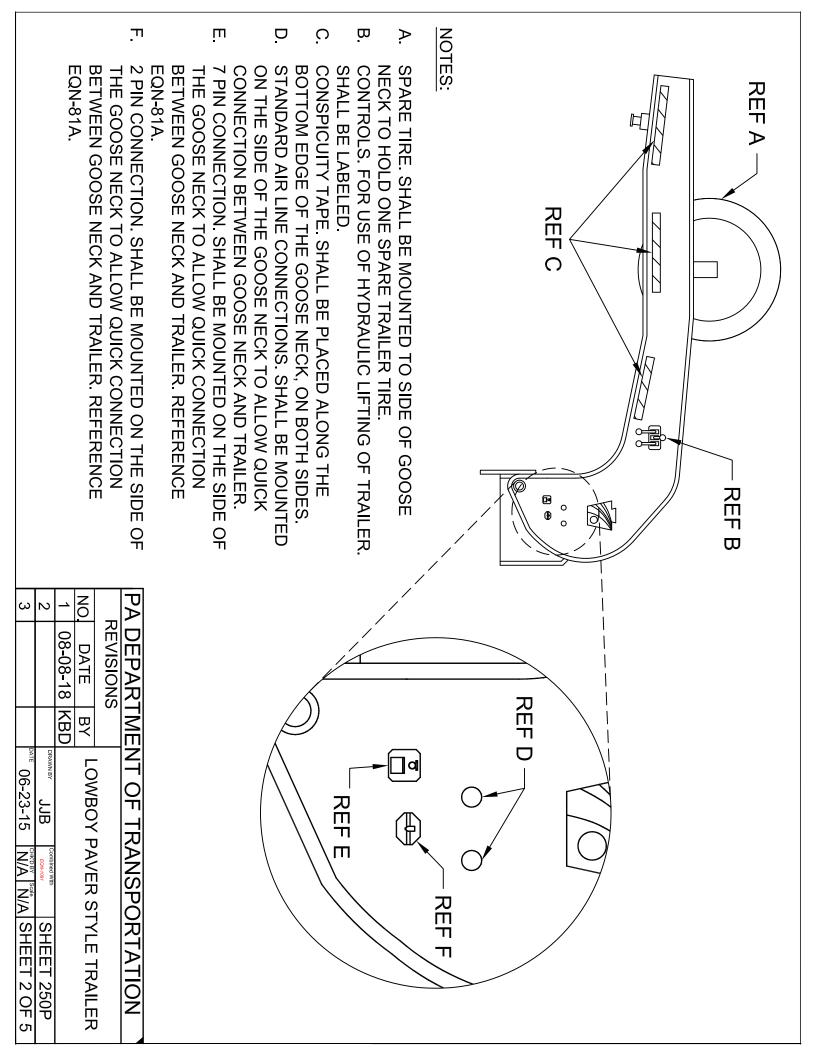
- G. ENTRANCE STEPS. SHALL BE ALUMINUM OR STAINLESS STEEL, SERRATED. THE OUTER STEP EDGE MUST BE SERRATED IN LIEU OF PLAIN. TOP OF FIRST STEP SHALL BE APPROXIMATELY 21 INCHES ABOVE THE GROUND.
- H. SPRAY SUPPRESSION. SHALL BE PLACED ON THE COMPLETE LENGTH OF THE REAR FENDER ON BOTH DRIVER AND PASSENGER SIDE.

PA DEPARTMENT OF TRANSPORTATION

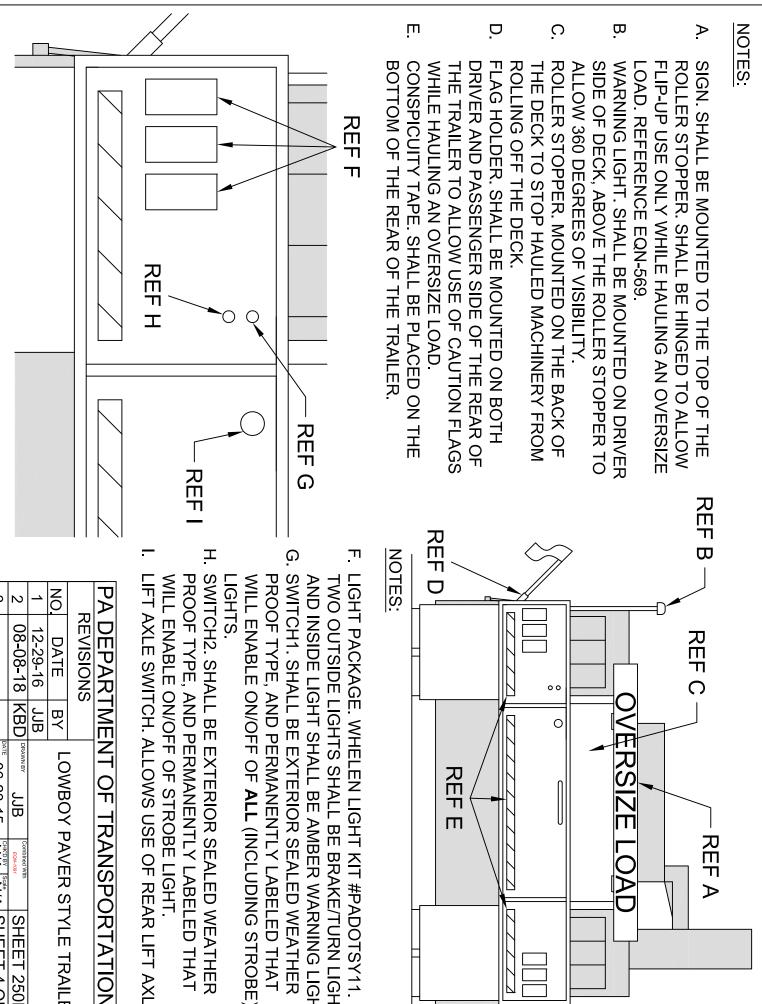
REVISIONS								
NO.	DATE	BY	LOWBOY TRACTOR					
1								
2			DRAWN BY	JJB	scale N/A	EQN-131		
3			DATE 06-	-23-15	CHK'D BY	SHEET 1 OF 3		

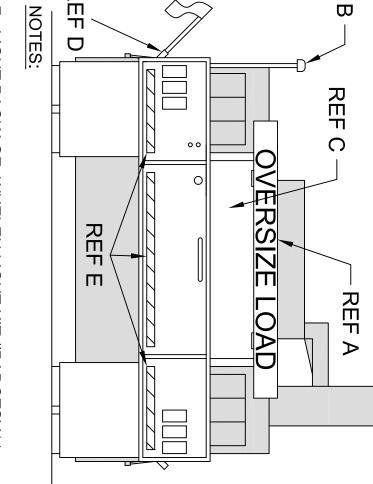
<u>.</u> п	ū	<u>D</u>	<u>.</u>	μ	A NO		
MAIN DECK AREA. THESE SLIDING RAMPS SHALL DOUBLE HINGED AND SPRING ASSISTED. LASHING RINGS. SIXTEEN DROP FORGED LASHING D'S OF 1 IN. DIAMETER STEEL (C1030 STEEL CONSTRUCTION)	SURROUNDING THE WHEELS. ACCESS RAMPS. TWO 41 IN. LONG X 22 IN. WIDE, FRONT FOLD-DOWN LOADING RAMPS WITH OAK INSERTS TO FORM A 7.2-DEFREE APPROACH TO THE	MINIMUM TAPER OF 9 FEET FRONT TO BACK TO EASE LOADING. CONSPICUITY TAPE. SHALL BE PLACED ON THE	AND THE REAR FRAME AREA. SHALL ALSO HAVE A MAXIMUM OF 18 INCH DROP BETWEEN THE DECK AND THE REAR LOAD PLATFORM OF THE TRAILER. UNDER-SLOPE. THE BOTTOM BEAM SHALL HAVE A	MINIMUM 1 1/4 IN. APITONG FULL FLOOR. REAR RISER SECTION. SHALL RUN AT 3:1 RATIO FOR A	<u>NOTES:</u> A. PLATFORM. SHALL HAVE A MINIMUM 1 ¾ IN. OAK OR A	REF C	
PA DEPARTMENT OF TRANSPORTATION REVISIONS NO. DATE BY 1 08-08-18 LOWBOY PAVER STYLE TRAILER 2 OPANNEY JJB SHEET 250P 3 OPANNEY 06-23-15 N/A SHEET 1 OF 5			REF F		REFE	REFD	





	<u>0</u>	<u>0</u>	B. A.
REF G G G G G G G G G G G G G G G G G G G	CONNECTIONS BETWEEN TRACTOR AND GOOSE NECK TO MAKE THE TRAILER COMPLETELY FUNCTIONAL AS A "WET UNIT". FITTINGS SHALL BE AEROQUIP PN#0451436. STANDARD AIR LINE CONNECTION. SHALL BE MOUNTED ON THE FRONT OF THE GOOSE NECK TO ALLOW QUICK CONNECTION BETWEEN TRACTOR AND GOOSE NECK.	HYDRAULIC CONNECTIONS BETWEEN TRACTOR AND GOOSE NECK TO MAKE THE TRAILER COMPLETELY FUNCTIONAL AS A "WET UNIT". FITTINGS SHALL BE AEROQUIP PN#145135. WET LINE RETURN. SHALL BE MOUNTED ON THE DRIVER SIDE AND SHALL BE DI LIMBED TO ACCEPT HYDRALII IC	TES: 2 PIN CONNECTION. SHALL BE MOUNTED ON THE FRONT OF THE GOOSE NECK TO ALLOW QUICK CONNECTION BETWEEN TRACTOR AND GOOSE NECK. WET LINE PRESSURE. SHALL BE MOUNTED ON THE PASSENGER SIDE AND SHALL BE PLUMBED TO ACCEPT
NOTES: E. 7 PIN CONNECTION. SHALL BE MOUNTED ON THE FRONT OF THE GOOSE NECK TO ALLOW QUICK CONNECTION BETWEEN TRACTOR AND GOOSE NECK. REFERENCE EQN-81A. F. CONSPICUITY TAPE. SHALL BE PLACED ON THE BOTTOM OF THE FRONT OF THE TRAILER. G. SPRINGS. SHALL BE PLACED BETWEEN THE HINGES OF BOTH RAMPS TO ASSIST WITH LIFTING OF THE RAMPS. PA DEPARTMENT OF TRANSPORTATION REVISIONS NO DATE BY 1 08-08-18 KBD 2 0000 JJB 0000 SHEET 250P 3 0000 JJB 0000 SHEET 3 OF 5		REFA	REF B REF C REF D





- LIGHT PACKAGE. WHELEN LIGHT KIT #PADOTSY11. SWITCH1. SHALL BE EXTERIOR SEALED WEATHER AND INSIDE LIGHT SHALL BE AMBER WARNING LIGHT. TWO OUTSIDE LIGHTS SHALL BE BRAKE/TURN LIGHTS
- SWITCH2. SHALL BE EXTERIOR SEALED WEATHER PROOF TYPE, AND PERMANENTLY LABELED THAT WILL ENABLE ON/OFF OF STROBE LIGHT.
- LIFT AXLE SWITCH. ALLOWS USE OF REAR LIFT AXLE

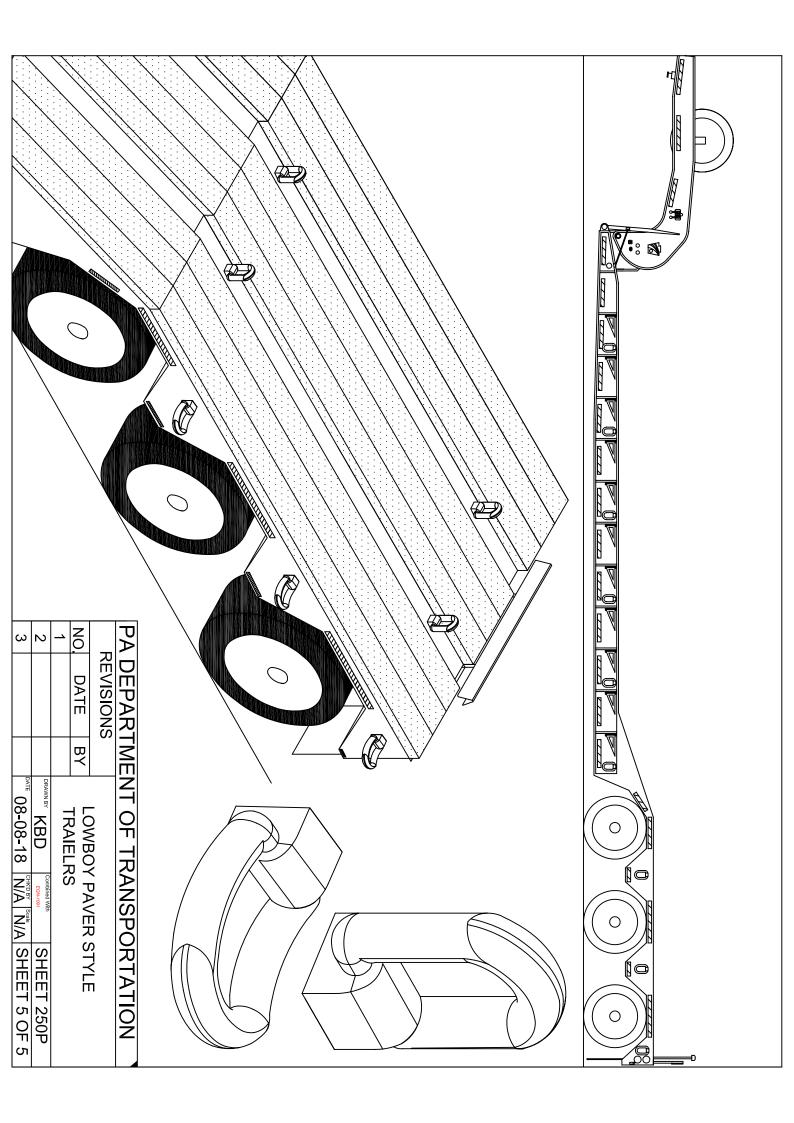
			-	
08-08-18 KBD DRAWN BY	12-29-16 JJB	DATE	REVISIONS	DEPARI
KBD	JJB	BΥ		ΓΜΕ
DRAWN BY JJB Combined With EQN-1091		LOWBOY PAVER SIYLE I RAILER		A DEPARTMENT OF TRANSPORTATION
SHEET 250P		YLE IRAILER		RTATION

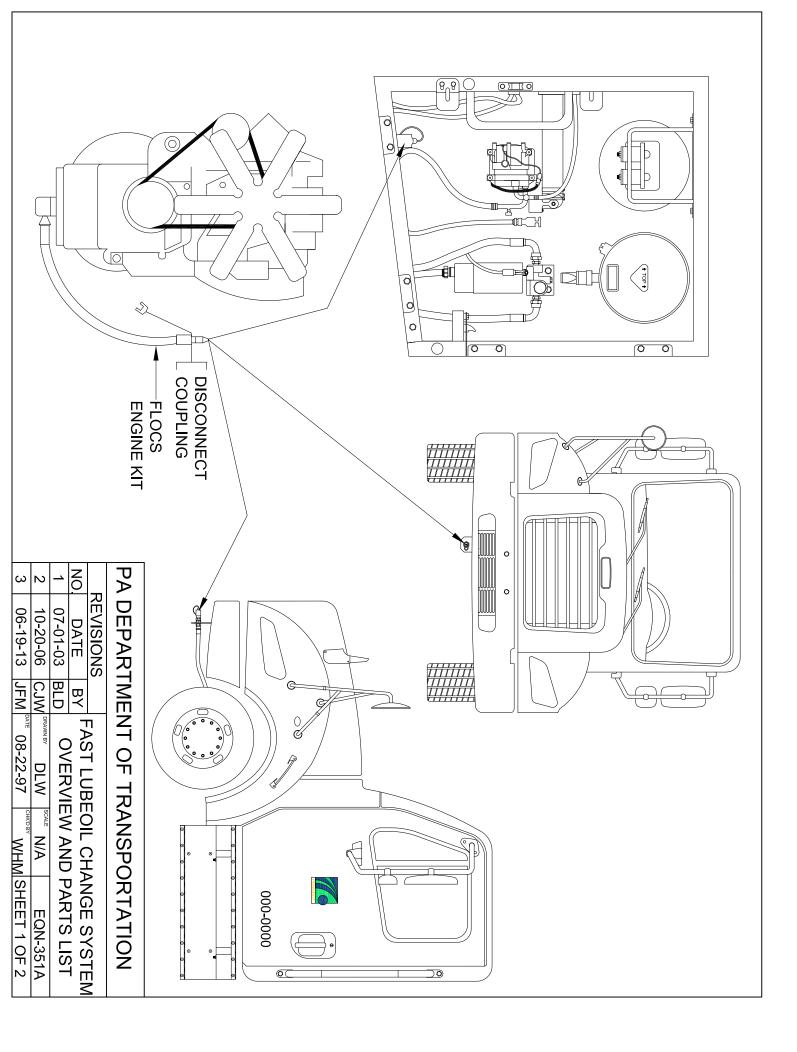
ω

06-23-15


N/A

N/A SHEET 4 OF 5





A. DUST CAP 5657-12 B. HOSE TO SUIT LENGTH C. HOSE FITTING TO SUIT D. ADAPTER TO SUIT E. HOSE CLAMP #900729-6 F. BRACKET TO SUIT G. COUPLING 5602-12-12S	FLOCS SHALL INCLUDE, BUT NOT LIMITED TO:	Advanced Fluid Connectors	1. Contact Aeroquip with your drain pan plug size 2. Aeroquip dealer telephone numbers:
PA DEPARTMENT OF TRANSPORTATION REVISIONS NO DATE FAST LUBEOIL CHANGE SYSTEM 1 07-01-03 BLD OVERVIEW AND PARTS LIST 2 10-20-06 CJW OVERVIEW AND PARTS LIST 2 10-19-13 JFM O8-22-97 OVERVIEW AND PARTS 2 OF 2	OT LIMITED TO:	RS717-757-1068 ENT CO717-622-6188 R	'OUR DRAIN PAN PLUG SIZE ONE NUMBERS:



			7		
ω	2	<u> </u>	N0.	-	A
		00-00-00 INT	DATE	REVISIONS	DEPART
		INT	ВΥ		ΓΜΕ
DATE 03-23-15				ם בדשמבב מ	PA DEPARTMENT OF TRANSPORTATION
	SCALE N/A				ANSPC
TOD SHEET 1 OF 1	EQN-552-1	ל		THREE DOINTS OF CONTACT	ORTATION

THERE SHALL BE THREE (3) PERMANENT DECALS, 4 INCH HIGH X 5 INCH WIDE, ONE EACH TO BE AFFIXED BY THE DRIVER, PASSENGER SIDE DOOR HANDLES AND THE DUMP BODY LADDER.

